# DEVELON

### Wheel Loaders

# DL220-7 DL250-7

DEVELON

o) o) 11 0 o 1

40

	DL220-7	DL250-7
Maximum power	160 hp	172 hp
Operating weight	13.3 t	13.9 t
Bucket capacity	2.2 m <sup>3</sup>	2.5 m <sup>3</sup>



DEVELON DL220-7 AND DL250-7 WHEEL LOADERS:

# MEET THE NEW GENERATION OF DEVELON MACHINES

Boost your productivity with the new DL220-7 and DL250-7 Develon wheel loaders.

Exceptional power – combined with the finest workmanship – result in machines that perform at the highest level.



#### The DL220-7 and DL250-7 enhance your output from every angle

Impressive breakout force and high traction make penetration easy and allow you to tackle the hardest materials.

DEVELON

- Powerful hydraulic system makes work quick and efficient.

DI- EED

40

- Develon DLo6 engine provides the power you need while meeting Stage V environmental regulations. The combination of these features gives Develon wheel loaders excellent penetration power, ensuring optimum bucket load in each cycle.

### TOP PERFORMANCE AND FUEL EFFICIENCY

### **ENVIRONMENT-FRIENDLY POWER**

The DL220-7 and DL250-7 are powered by a Develon DL06 engine compliant with the Stage V emissions regulations. High-pressure fuel injection and precise timing provide highly efficient fuel burn and perfect combustion. The aftertreatment system is composed of a selective catalytic reduction module, an oxidation catalyst, and a long-life particulate filter to reduce emissions without requiring an EGR (exhaust gas recirculation) valve.

### **EFFICIENT POWER MANAGEMENT**

You can select from 3 different engine working modes – Eco, Standard and Power – while the Power-up function lets you switch the parameters to level-up working mode with lower transmission shift intervals by fully applying the acceleration pedal.

### **SAVE FUEL, SAVE MONEY**

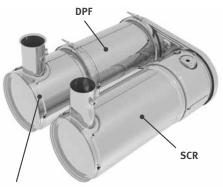
### - Auto Idle

The standard auto idle feature automatically reduces the engine revs to standby idle a few seconds after the steering wheel, gearshift control lever and accelerator cease movement. This reduces noise, improves jobsite communications and saves fuel. When you move the controls, the loader automatically returns to working idle.

#### - Auto Shutdown

When enabled, the engine automatically shuts down after idle time reaches a specified elapsed time (3 to 60 minutes).





### RELIABILITY – THE HABIT OF A LIFETIME

In your profession, you need equipment you can depend on. At Develon, we put durability and reliability at the core of our machines' development. Our materials and structures undergo stringent testing for strength and resilience under the most extreme conditions.

VELON

### DESIGNED FOR LONG-TERM, ALL-ROUND, HEAVY-DUTY PERFORMANCE

### **POWERTRAIN**

The Develon transmission has 5 gears to boost acceleration performance, especially on climbs with the lock-up. The gear ratios are optimized, and smooth, shock-free shifts contribute to the high overall level of operator comfort. Traction force is also maximized. Together, these qualities enable high working speed in all conditions.

### AXLE

New stronger axle allows you to carry more.

- Limited slip differentials at the front and rear automatically ensure maximum traction and easy driving over soft and muddy ground with no need for a manual differential lock.
- Hydraulic differential lock on the front engages automatically to ensure maximum tractive effort with a lock of 100% and driving ease. Muddy and slippery areas can be navigated by the operator with the manual foot control. These features also reduce the risk of skidding and prevent excessive tire wear.
- The brake discs in the planetary reduction gears are reinforced, ensuring long hours of operation and easy maintenance access.

### **ROBUST AND RELIABLE**

We pay the closest attention to the design and manufacture of structural components. Finite Element Analysis is used to ensure an extended lifetime for main structures such as the chassis, joints and lift arm. Then, after modelling, they are subjected to intensive laboratory and field testing in extreme conditions. Ongoing statistical analysis is used to continually increase reliability.

### **DURABLE STEEL PARTS**

Rear parts – such as the radiator grille, engine hood and fenders – are made of durable steel. They're also designed for easy repair, reducing the need to replace them if they are damaged.

### **EXHAUST**

The inner exhaust pipe sucks air out of the engine compartment through an outer pipe – this 'chimney' effect provides constant air circulation and prevents deposits of flammable material on hot parts.

### **FAST CYCLE TIMES**

The entire Develon wheel loader lineup is carefully engineered for a perfect balance of speed and controllability – so you benefit from optimal production. Variable displacement piston pumps in all models allow Develon wheel loaders to power through difficult jobs with minimal fuel consumption and multifunction operation of the lift arm and bucket.

### **FULL FENDERS**

To keep them clean and avoid mud splashing on the windows or accidents on slippery steps, Develon's wheel loaders are standard equipped with full fenders and mud guards. Enlarged front fenders protect front windows and ensure maximum operator visibility.

### **DRIVING ASSISTANCE**

- Automatic transmission with smooth shifting
- Automatic transmission kick-down
- Automatic Hydraulic Differential Lock (HDL)
- Automatic Load Isolation System (LIS)
- Automatic kick-out function on lift arm
- Automatic return to dig position
- Automatic reversing fan
- Automatic lock-up on torque converter (available with 5-speed auto-powershift with lock-up)







#### 1. Develon Smart Touch

- 2. Intuitive gauge panel
- Steering wheel adjustable in all directions
- 4. Integrated armrest with joystick
- 5. Control panel
- 6. Cup holders
- <u>7. Sto</u>rage compartments
- 8. Premium seat with 3-point safety belt

### OPERATING IN HIGH COMFORT

### **ADJUSTABLE STEERING COLUMN**

Enhance your driving comfort, and work without fatigue, by easily adjusting the steering column's tilt and telescopic movements to fit your preferred position.

### **DEVELON SMART TOUCH**

- An easy to read and use 8" touch screen integrates all functions in one place.
- All information about the machine, settings, rear-view camera, A/C control, multimedia.
- Help function operators can quickly and easily understand all functions without referring to the operator's manual.

### **ELECTRONIC JOYSTICK**

Reduce your cycle times with fully integrated electronic joystick in right armrest. Sensitivity settings and shock prevention are designed to ensure maximum machine controllability and operator comfort. Less movement for repetitive tasks with autoleveling function.

- Return to Dig

Sensors on the lift arm and bucket linkage allow you to change your 'return to dig' setting from inside the cab. The cylinders and cutting edge return to the same position every time, enabling more efficient, consistent work.

- Lift Kickout

Set the maximum lift height for working inside buildings or other areas with height restrictions. Simply pull back on the control joystick to override.

#### **LUXURY CHAIR**

Improved high comfortable seat with vertical and horizontal lowfrequency suspension, pneumatic lumbar support, heating and 3-point safety belt with alarm icon on gauge panel and in Develon Smart Touch.





### TAKE A SEAT IN BUSINESS CLASS

The ergonomic controls and the easy-to-view color monitor place the machine firmly in your hands.

**JELO** 

### TOTAL CONTROL IN ALL SIMPLICITY

### **DEVELON SMART KEY**

We bring automotive standards and comfort to construction machinery

- Search function
- Coming/leaving home light function
- Remote door opening
- Keyless engine start

### **DEVELON SMART GUIDANCE SYSTEM**

Boost your performance and reduce fuel consumption based on the system's recommendation. The machine automatically monitors and analyses driving strategy and recommends how to improve settings.

### **SPACIOUS CAB**

Re-designed interior offers much larger, quieter and more comfortable operator environment, which improves safety and productivity and helps the operator work with high concentration. Increased leg room with re-designed accelerator and brake pedal position. Enlarged storage area and cool-box position increase operator comfort. Improved air conditioning system, with optimized air circulation, ensures a pleasant working environment.

### VISIBILITY

Completely re-designed cab improves operator comfort and safety. Enlarged front windshield ensures better front visibility, while larger mirrors extend operator's view on the sides and rear - providing maximum safety for pedestrians and machine and improving productivity at the same time.

### **COMFORTABLE AUTOMATIC LIFT ARM**

Save time and reduce the number of operations with the new bucket leveling function. Automatically return the bucket to dig position from roll back or dump position. Automatic function is also available for lift arm positions.

### **EASY ENTRY AND EXIT**

Grab handles and offset steps with slip-resistant surfaces provide safe & easy access to the cab and easy exit when work is finished. The door opens 180° - and can be locked in the open position - to provide a wide opening for moving in and out of the machine.



### **RAISE PROFITS, PRODUCTIVITY** & FUEL EFFICIENCY

### **STRENGTH AND INTELLIGENCE – A WINNING COMBINATION!**

With tremendous lift height and capacity, along with enough torque to bite into the toughest materials, Develon wheel loaders go a step beyond scooping, carrying and loading. It's your ticket to making harder work easier, longer days more enjoyable, and every minute more productive and profitable.

### **BOOST YOUR PRODUCTIVITY**

- Ride control Load Isolation System
- Bucket auto leveling function
- End-stroke cushioning for smooth arm and work tools movements
- Optimized shifting program

### **MAXIMUM SAFETY**

- Rear-view camera
- Hand rails for safe maintenance
- Up to 12 LED working lights available
- Rear-view mirrors with electric adjustment possibility
- 3-point safety belt

### **READY FOR VERSATILITY**

- Attachments fully tailored for application
- Wide selection of tires
- 4<sup>th</sup> spool valve available

### **MAXIMIZE YOUR UPTIME**

- Massive frame
- Wide fin radiator and reversible fan
- DEVELON Fleet Management Web

### **BUSINESS CLASS OPERATOR COMFORT**

The new spacious cab offers an operator-friendly environment with top-class all-round visibility. It centers around a high comfortable seat with 3-point safety belt for maximum operator safety. The joystick is fully integrated in the seat's right armrest. The electrically adjustable rear mirror contributes to maximum operator comfort.



### ALL-IN-ONE FOR BETTER PERFORMANCE

All important functions are easily accessible on the Develon Smart Touch

- Machine settings
- Rear-view camera
- Radio
- HVAC
- Develon Smart Guidance

### **BETTER FUEL EFFICIENCY**

The DL220-7 and DL250-7 are equipped with a powerful, new engine with low fuel consumption - without requiring an EGR (exhaust gas recirculation) valve.

### I.C.C.O. (INTELLIGENT CLUTCH CUT-OFF)

Need more engine power for lift arm speed? In lower gears, simply depress the left brake pedal to disengage the transmission. Disengage transmission cutout with your switch panel to start moving on an incline with greater ease.

### TORQUE CONVERTER WITH LOCK-UP FUNCTION

The DL220-7 and DL250-7 also feature a torque converter lockup. When this is activated, the engine automatically s directly to the transmission (depending on speed and travel resistance), even from  $2^{nd}$  gear.

The transmission receives the full engine power without hydraulic slip – thus increasing speed on slope dramatically. This feature can save you up to 10% in fuel costs.





### SIMPLE MAINTENANCE WITH MAXIMUM UPTIME

### **COOLING PACKAGE**

Wide pitch fin radiators coupling with reversible fan keep the cooling system performing constantly - minimizing machine downtime and reducing daily maintenance.

The operator can easily set standard intervals for fan reverse from the Develon Smart Touch. Performance is regulated for lower fuel consumption and shorter warm-up periods.

### **AIR INTAKE**

Maintenance-free cyclone air pre-filter separates more than 99% of particles 20 microns in size and larger. Cleaning and cartridge replacement are only needed at long intervals. In addition to extending the air filter's lifetime, the pre-filter also ensures better combustion and a longer engine lifetime.

### **WE ARE HERE FOR YOU**

Boost your productivity and machine uptime with our genuine Develon parts; Protection+, an extended warranty covering parts, travel and service (check with your local dealer); and a maintenance contract in which your dealer supports you with routine service at regular intervals.

### **SAFE ACCESS**

To facilitate access and mobility on the machine, multiple platforms and hand-rails ensure that the operator always has a firm support to hold on to and 3-point contacts.

### **FLEET MANAGEMENT**

With DEVELON Fleet Management Web, you can proactively react to machine status, properly plan maintenance, and reduce downtime.





## **OPTIONAL ATTACHMENTS**



**QUICK COUPLERS** Increase the versatility of your wheel loader and grab various attachments.



Turn your wheel loader into a forklift and carry pallets easily.



### **ECO GENERAL PURPOSE BUCKETS**

Your all-rounder bucket, with a good value for money.

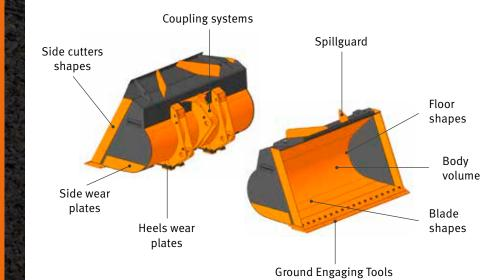
### PERFORMANCE **GENERAL PURPOSE BUCKETS**

**ON-DEMAND** The on-demand, high quality bucket for your Develon wheel loader

**DRIVING COMFORT** Driving comfort is increased thanks to the shock absorbers on the stoppers

**EXCELLENT RESISTANCE** Excellent resistance to wear: 85% of the structure is made out of Hardox

16



### DEVELON FLEET MANAGEMENT


### WORK EFFICIENCY MANAGEMENT

PROACTIVE

SERVICE

### PREVENTIVE MAINTENANCE

JOB SITE MANAGEMENT



**OPERATION TREND** Total operation hours and operation hours by mode

FUEL EFFICIENCY\* Fuel level and fuel consumption

LOCATION GPS and geo-fence

**REPORTS** Operation report & utilization

**WARNING & ALERT** Detect machine warnings, antenna disconnection, and geo/time fence

FILTER & OIL MANAGEMENT Preventive maintenance by item replacement cycle

### **TELEMATICS TERMINAL**

Terminal device is installed and connected to a machine to capture machine data.

### **TELECOMMUNICATION**

Develon provides dual-mode (Mobile, Satellite) communication to maximize communication coverage.

### **DEVELON FLEET MANAGEMENT WEB**

Users can monitor machine status from Develon Fleet Management Web.

### **DEVELON SMART LOAD**

### **DEVELON SMART LOAD**

The Develon Smart Load weighing system is ideal for job applications that require accurate information about material weight in the bucket. All menus and settings are integrated in the Develon Smart Touch display.

Optimize load cycle and boost your profits with Develon Smart Load. On-board weighing system fully integrated to Develon Smart touch and assisting operators to hit precise load targets.

DEVELON

Are you loading enough? Are you overloading? Not anymore guessing how much you have in your bucket.

By the new integrated weighing system, you can read and log every single bucketload. You can also optimize every job report by identifying it with a complete set of data like, company name, type of material and the truck name/ID.



DEVELON

de ag

## **DEVELON SMART VIEW**

### FOR US, DEVELON, SAFETY IS VERY IMPORTANT

Safety features are designed and tested to meet your needs in the real world, even offering an extra pair of eyes with the optional Around View Monitoring (AVM) and ultrasonic sensors.

Operator confidence is improved, especially when he is working in rough, tight condition with a lot of pedestrians and passing machines.

### **SAFER PLACE AND MORE PRODUCTIVITY**

The optional Develon Smart View system for all the Develon wheel loader is improving operator confidence, especially when he is working in rough, tight condition with a lot of pedestrians and passing machines.

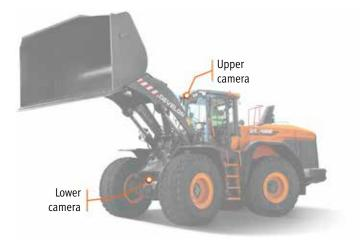
System can be combined also with Develon Transparent bucket, for full overview about machine surrounding.

The ultrasonic sensor monitors the rear area of the wheel loader and automatically warns the operator of dangers by means of a visual symbol on the display and an acoustic signal.





Another advantage of the transparent bucket system is that it can significantly improve work efficiency by providing a forwardview perspective for the driver during loading/unloading or when carrying materials such as aggregates, sand and soil.



### **DEVELON TRANSPARENT BUCKET**

The Develon Transparent Bucket is a fully integrated system that allows a wheel loader operator to see the bucket blind spots on the machine through the in-cab monitor.

Owing to blind spots caused by the buckets on wheel loaders, the area in front of the machine has been considered an area of major concern in terms of safety.

The patented system records images at the front of the wheel loader with two cameras mounted on the top and bottom of the machine and displays the combined images in real time on the monitor in the cab using a curved projection method.

### BENEFITS

- Safety
- Significantly increased level of operational safety
- Superior prevention of bodily injuries and accidents
- Work efficiency
- Intuitive and easy to operate
- Greater productivity less tiredness/stress
- Enhanced operator comfort
- More comfortable environm
- Increased peace of mind for the operator
- High quality fully integrated system

# **TECHNICAL SPECIFICATIONS**

### ENGINE

	DL220-7	DL250-7		
Model	Develon DLo6			
No. of cylinders	(	6		
Displacement	5.	9 l		
Max. power (SAE J1995)	119 kW/160 hp at 2100 rpm	128 kW/172 hp at 2100 rpm		
Max. torque (SAE J1995)	736 Nm at 1400 rpm	804 Nm at 1400 rpm		
Bore × stroke	100 × 125 mm	100 × 125 mm		
Starter	24 V - 6 kW			
Batteries - Alternator	2 x 12 V - 24 V/80 A			
Air filter	01	eaner Top Spin™ 1 2-stage dry filter		
Cooling	Cooling package with automatic reversing fan to facilitate radiator cleaning. Automatic rotation speed adjustment according to temperature conditions.			
Radiator	Wide fin radiator - Intercooler/Hydraulic oil cooler/Transmission oil cooler			

### TRANSMISSION

	DL220-7	DL250-7	
Туре	4-speed auto-powershift / 5-speed auto- powershift with lock-up (as option)		
Speeds - forward 1 / 2 / 3 / 4	7.0 / 12.8 / 24.1 / 38.9	6.4 / 11.8 / 22.8 / 37.5	
Speeds - forward 1 / 2 / 3 / 4 / 5	6.5 / 13.0 / 20.0 / 29.9 / 40.0	6.0 / 12.0 / 18.5 / 27.7 / 40.0	
Speeds - reverse 1 / 2 / 3	7.4 / 13.4 / 25.3	6.8 / 12.4 / 24.0	
Maximum traction (4-speed/5-speed)	11.2 t / 11.3 t	11.8 t / 13.2 t	
Maximum gradeability	58% (30°)		

### **HYDRAULIC SYSTEM**

	DL220-7 DL250-7			
Туре	Load sensing closed center hydraulic system			
Main pump	Dual variable displacement axial pistons pumps			
Maximum flow	155 l/min			
Maximum pressure	250 bar	265 bar		
EMCV	Automatic functions for positioning the bucket ready to dig and a function for stopping the lift arm at the desired height.			
Filtration	In the oil return to the tank, the fibre glass filter has a filtering capability of 10 micron.			

### **NOISE EMISSIONS**

Noise emissions	DL220-7 DL250-7	
Operator sound pressure level (ISO 6396)	72 dB	
Exterior sound power level (ISO 6395)	104 dB	

### **FLUID CAPACITIES**

	DL220-7	DL250-7	
Fuel tank	23	5 l	
DEF (AdBlue <sup>®</sup> ) tank	30	o l	
Cooling system (radiator)	34	4 l	
Engine oil	24,5 l		
Front axle	23		
Rear axle	23 l		
Transmission oil	32 l		
Hydraulic system	120 l		
Hydraulik tank	85 l		

### AXLES

	DL220-7	DL250-7	
LSD lock ratio	30% (front & rear)		
HDL lock ratio	100% (front)		
Oscillation angle	+/- 11°		
Tire size - standard	20.5 R25		

### LIFT ARM

Load cycle	DL220-7	DL250-7
Lift arm - up	6.2 5	6.3 s
Lift arm - down	3.7 S	3.5 S
Bucket - dump	1.5 S	1.6 S

### **HYDRAULIC CYLINDERS**

Cylinders	Quantity	Bore × rod diameter × stroke (mm)			
		DL220-7	DL250-7		
Lift	2	115 × 75 × 790			
Bucket	1	130 × 80 × 515	135 × 80 × 515		

### CAB

	DL220-7	DL250-7
Safety standards		3471:2008 50 3449

## **STANDARD AND OPTIONAL EQUIPMENT**

#### • Standard • Optional

#### Engine

- Exhaust aftertreatment (DOC + DPF + SCR)
- Auto idle function
- Auto shutdown function
- Air pre-cleaner (centrifugal)
- Engine management
- Fan reversible, variable speed, with automatic function
- Wide fin radiator

#### Powertrain

- 4-gear powershift transmission with torque convertor
- Transmission mode managment
- I.C.C.O. (Intelligent Clutch Cut-Off)
- Axle differential Limited Slip Differential (LSD)
- 5-gear powershift transmission with torque convertor with lock-up
- Axle differential Hydraulic Differential Lock (HDL)

#### Hydraulic

- Load sensing hydraulic system, variable displacement pump
- EMCV (Electric main control valve)
- 3<sup>rd</sup> spool valve
- MCV (Hydraulic pilot control)
- 4<sup>th</sup> spool valve

#### Lift arm

- Standard lift arm, Z-bar kinematic
- Hydraulic lift arm suspension Load Isolation System (LIS)
- Smooth end position bucket & arm (only with EMCV)
- Position memories
- Automatic bucket position "return to dig"
- High lift arm, Z-bar kinematic

#### Work tools

- DEVELON quick coupler
- DEVELON bucket
- DEVELON performance bucket

### Cab & operator comfort

- ROPS (ISO 3471:2008)/FOPS (ISO 3449) pressurized cab
- Grammer seat with vertical and horizontal low-frequency suspension, pneumatic lumbar support, heating, 3-point safety belt
- Joystick lever with FNR and thumbwheel roller integrated to the seat's right armrest

### **BRAKES**

Dual multi-disc circuit with sintered metal discs for extended service life. Braking system activated by a pump and accumulator circuits. Spring-applied, hydraulically released parking brake is mounted on the transmission shaft and accumulator circuits and is electronically activated. Brake type: spring-applied / hydraulically released. Brake pump with variable displacement axial pistons provide 37.8 l/min. Operator can activate/deactivate the Clutch Cut Off on the brake pedal from a switch and can adjust the sensor proximity with the same switch. The emergency brakes are composed of a double system continually under pressure by accumulators.

	DL220-7	DL250-7
Braking distance	6.1 m at 32 km/h	6.3 m at 32 km/h

- DEVELON Smart Key
- Door remote opening
- DEVELON Smart Touch 8" touch screen, all-in-one
- DEVELON Smart Guidance System
- Rear-view mirrors heated
- DEVELON Fleet Management Web (telematic system)
- 12V socket
- USB socket
- Fingertip control
- Rear-view mirrors heated, electric adjustment

#### Safety

- Safety belt alarm
- Rear-view camera
- Strobe reversing light
- LED working lights on cab (2× front + 2× rear)
- LED working lights on cab (4× front + 4× rear)
- LED working lights on cab (6× front + 6× rear)

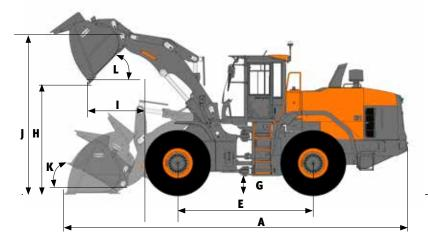
### Other

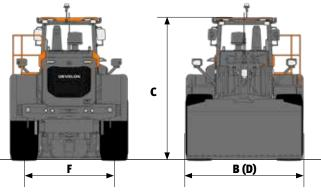
- 20.5R25 (L3)
- 0 20.5R25 (L4)
- ° 20.5R25 (L5)
- Automatic lubrication system
- Additional counterweight
- DEVELON Transparent Bucket
- DEVELON Smart View
  DEVELON Smart Load

#### List of Attachments\*

- Eco. general purpose bucket, for direct mount, width 2.55 m
  - 2.2 m<sup>3</sup>, with teeth (DL220-7)
  - 2.3 m<sup>3</sup>, with bolt-on edge (DL220-7)
  - 2.4 m<sup>3</sup>, with teeth (DL250-7)
  - 2.5 m<sup>3</sup>, with bolt-on edge (DL250-7)
- Eco. general purpose bucket, for direct mount, width 2.74 m
- 2.4 m<sup>3</sup>, with teeth (DL250-7)
- 2.5 m<sup>3</sup>, with bolt-on edge (DL250-7)
- Performance general purpose bucket, for direct mount, width 2.55 m/2.75 m 2.4 m<sup>3</sup>, one strip teeth ITR (DL220-7)
  - 2.5 m<sup>3</sup>, bolt-on edge (DL220-7)
  - 2.6 m<sup>3</sup>, one strip teeth ITR (DL250-7)
- 2.7 m<sup>3</sup>, bolt-on edge (DL250-7)
- Quick coupler, ISO
- Control kit for quick coupler
- Pallet forks attachment,
- 5 t (FEM class 4), 1.5 m, for ISO quick coupler, width 1.5 m
- Performance general purpose bucket,
  2.3 m<sup>3</sup>, for ISO quick coupler, width 2.55 m, bolt-on edge (DL220-7)
  2.3 m<sup>3</sup>, for ISO quick coupler, width 2.75 m, bolt-on edge (DL220-7)
  - 2.5 m<sup>3</sup>, for ISO quick coupler, width 2.55 m, bolt-on edge (DL250-7)
  - 2.5 m<sup>3</sup>, for ISO quick coupler, width 2.75 m, bolt-on edge (DL250-7)
- \* Visit our WHEEL LOADER BUCKET CONFIGURATOR to customize your bucket for your application

### **PERFORMANCE DATA & DIMENSIONS**





### DL220-7

D'a an		Eco bucket Performance bucket						
Pin-on	Unit	General	purpose	General	purpose	Material	handling	High lift
Ground engaging tools	j	2.2 m³ TEETH	2.3 m <sup>3</sup> BOCE	2.5 m <sup>3</sup> BOCE	2.4 m <sup>3</sup> TEETH	2.5 m <sup>3</sup> BOCE	2.4 m <sup>3</sup> TEETH	
Capacity heaped ISO/SAE	m³	2.2	2.3	2.5	2.4	2.5	2.4	=
Capacity at 110% fill factor	m³	2.4	2.5	2.8	2.6	2.8	2.6	=
B Bucket width	mm	2550	2550	2550	2550	2550	2550	=
Breakout force	kN	103	97	91	96	96	102	=
Static tipping load (straight)	) kg	10709	10652	10390	10440	10472	10557	-1704
Static tipping load (full turn	- 40°) kg	9440	9383	9125	9175	9204	9288	-1502
H Dump height (at 45° - fully r	aised) mm	2710	2784	2741	2664	2779	2702	+481
I Dump reach (at 45°- fully rai	ised) mm	1068	1010	1042	1144	1009	1110	+10
Digging depth	mm	67	61	66	42	66	42	+66
J Height at bucket pivot point	mm	3853	3853	3853	3853	3853	3853	+449
Max. tilt angle in carry posit	ion °	47	47	45	45	45	45	+3
Max. tilt angle fully raised	0	59	59	59	59	59	59	+2
K Max. tilt angle on ground	0	43	43	41	40	41	40	+1
Max. tilt angle at max. reach	1 <sup>0</sup>	59	59	59	59	59	59	-1
L Max. dump angle fully raise	d °	48	48	48	48	48	48	-2
Max. dump angle at max. re	ach <sup>o</sup>	65	65	65	65	65	65	-5
Max. dump angle on ground	۰ ۱	64	64	64	64	64	64	-1
External radius - bucket edg	je mm	6058	6016	6040	6085	6019	6063	+179
External radius - tire side	mm	5502	5502	5502	5502	5502	5502	=
E Wheel base	mm	3050	3050	3050	3050	3050	3050	=
D Width at tires edge	mm	2539	2539	2539	2539	2539	2539	=
F Tread	mm	1930	1930	1930	1930	1930	1930	=
G Ground clearance (at 12° os	c.) mm	434	434	434	434	434	434	=
A Overall length	mm	7557	7458	7515	7618	7465	7568	+393
C Overall height	mm	3313	3313	3313	3313	3313	3313	=
Operating weight	kg	13140	13198	13430	13379	13377	13291	+166

All capacities according ISO 7546, with straight blade [measure at the tip of bucket teeth or cutting edge], tires Bridgestone 20.5 VJT (L3), base EU configuration.



### DL250-7

	<b>P</b> <sup>1</sup>		Eco bucket		Performance bucket				High lift
	Pin-on		General purpose		General purpose		Material handling		
Ground engaging tools			2.4 m <sup>3</sup> TEETH	2.5 m <sup>3</sup> BOCE	2.7 m <sup>3</sup> BOCE	2.6 m <sup>3</sup> TEETH	2.7 m <sup>3</sup> BOCE	2.6 m <sup>3</sup> TEETH	
	Capacity heaped ISO/SAE	m³	2.4	2.5	2.7	2.6	2.7	2.6	=
	Capacity at 110% fill factor	m³	2.6	2.8	3.0	2.9	3.0	2.9	=
	Bucket width	mm	2740	2740	2550	2550	2550	2550	=
	Breakout force	kN	117	116	99	104	104	110	+1
	Static tipping load (straight)	kg	11128	11015	10800	10851	10888	10938	-1783
	Static tipping load (full turn - 40°)	kg	9809	9696	9490	9540	9574	9624	-1572
Н	Dump height (at 45° - fully raised)	mm	2679	2762	2696	2620	2734	2657	+482
I	Dump reach (at 45°- fully raised)	mm	1082	1017	1082	1184	1048	1150	+11
	Digging depth	mm	77	71	66	42	66	42	+66
J	Height at bucket pivot point	mm	3853	3853	3853	3853	3853	3853	+449
	Max. tilt angle in carry position	0	47	47	45	45	45	45	+3
	Max. tilt angle fully raised	0	59	59	59	59	59	59	+2
K	Max. tilt angle on ground	0	43	43	41	40	41	40	+1
	Max. tilt angle at max. reach	0	59	59	59	59	59	59	-1
	Max. dump angle fully raised	0	48	48	48	48	48	48	-2
	Max. dump angle at max. reach	0	65	65	65	65	65	65	-5
	Max. dump angle on ground	0	64	64	64	64	64	64	-1
	External radius - bucket edge	mm	6161	6115	6066	6111	6045	6089	+178
	External radius - tire side	mm	5502	5502	5502	5502	5502	5502	=
Е	Wheel base	mm	3050	3050	3050	3050	3050	3050	=
D	Width at tires edge	mm	2539	2539	2539	2539	2539	2539	=
F	Tread	mm	1930	1930	1930	1930	1930	1930	=
G	Ground clearance (at 12° osc.)	mm	434	434	434	434	434	434	=
А	Overall length	mm	7597	7487	7575	7678	7525	7628	+392
С	Overall height	mm	3313	3313	3313	3313	3313	3313	
	Operating weight	kg	13732	13847	13989	13938	13936	13885	+165

All capacities according ISO 7546, with straight blade [measure at the tip of bucket teeth or cutting edge], tires Bridgestone 20.5 VJT (L3), base EU configuration.

# Powered by Innovation

DISCOVER MORE: DL220-7



DL250-7



HD Hyundai Infracore Europe s.r.o. IBC - Pobřežní 620/3, 186 00 Praha 8-Karlín Czech Republic

