# DEVELON

### Wheel Loaders

# DL320-7 DL380-7

7

DEVELON

40

	DL320-7	DL380-7
Maximum power	271 hp	271 hp
Operating weight	19.7 t	20.3 t
Bucket capacity	3.3 m <sup>3</sup>	3.7 m <sup>3</sup>

20



# DEVELON DL320-7 AND DL380-7 WHEEL LOADERS: MEET THE NEW GENERATION OF DEVELON MACHINES

Boost your productivity with the new DL320-7 and DL380-7 Develon wheel loaders.

Exceptional power – combined with the finest workmanship – results in machines that perform at the highest level.



40

The DL320-7 and DL380-7 enhance your output from every angle Impressive breakout force and high traction make penetration easy and allow you to tackle the hardest materials.

**01-38**0

DEVELON

- Powerful hydraulic system makes work quick and efficient.

- Develon DLo8 engine provides the power you need while meeting Stage V environmental regulations. The combination of these features gives Develon wheel loaders excellent penetration power, ensuring optimum bucket load in each cycle.

### TOP PERFORMANCE AND FUEL EFFICIENCY

#### **ENVIRONMENT-FRIENDLY POWER**

The DL320-7 and DL380-7 are powered by a Develon DL08 engine compliant with the Stage V emissions regulations. High-pressure fuel injection and precise timing provide highly efficient fuel burn and perfect combustion. The aftertreatment system is composed of a selective catalytic reduction module, an oxidation catalyst, and a long-life particulate filter to reduce emissions without requiring an EGR (exhaust gas recirculation) valve.

#### **EFFICIENT POWER MANAGEMENT**

You can select from 3 different engine working modes – SAT, Standard and Power – while the Power-up function lets you switch the parameters to level-up working mode with lower transmission shift intervals by fully applying the acceleration pedal. The latest generation of automatic power management settings – Situation Awareness Technology 2 – automatically monitors the machine's activity and adjusts the engine's output according to the result of the real-time analysis.

#### VARIABLE GEOMETRY TURBOCHARGER

Optimizes boost pressure over wide range of engine speeds. The turbocharger generates higher torque, provides faster response, and reduces fuel consumption.

#### **SAVE FUEL, SAVE MONEY**

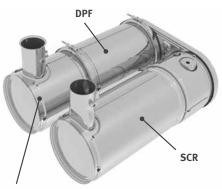
#### - Auto Idle

The standard auto idle feature automatically reduces the engine revs to standby idle a few seconds after the steering wheel, gearshift control lever and accelerator cease movement. This reduces noise, improves jobsite communications and saves fuel. When you move the controls, the loader automatically returns to working idle.

- Auto Shutdown

When enabled, the engine automatically shuts down after idle time reaches a specified elapsed time (3 to 60 minutes).





### RELIABILITY – THE HABIT OF A LIFETIME

In your profession, you need equipment you can depend on. At Develon, we put durability and reliability at the core of our machines' development. Our materials and structures undergo stringent testing for strength and resilience under the most extreme conditions.

### DESIGNED FOR LONG-TERM, ALL-ROUND, HEAVY-DUTY PERFORMANCE

#### **POWERTRAIN**

The Develon transmission has 5 gears to boost acceleration performance, especially on climbs with the lock-up. The gear ratios are optimized, and smooth, shock-free shifts contribute to the high overall level of operator comfort. Traction force is also maximized. Together, these qualities enable high working speed in all conditions.

#### AXLE

New stronger axle allows you to carry more.

- Limited slip differentials at the front and rear automatically ensure maximum traction and easy driving over soft and muddy ground with no need for a manual differential lock.
- Hydraulic differential lock on the front engages automatically to ensure maximum tractive effort with a lock of 100% and driving ease. Muddy and slippery areas can be navigated by the operator with the manual foot control. These features also reduce the risk of skidding and prevent excessive tire wear.
- The brake discs in the planetary reduction gears are reinforced, ensuring long hours of operation and easy maintenance access.

#### **ROBUST AND RELIABLE**

We pay the closest attention to the design and manufacture of structural components. Finite Element Analysis is used to ensure an extended lifetime for main structures such as the chassis, joints and lift arm. Then, after modelling, they are subjected to intensive laboratory and field testing in extreme conditions. Ongoing statistical analysis is used to continually increase reliability.

#### **DURABLE STEEL PARTS**

Rear parts – such as the radiator grille, engine hood and fenders – are made of durable steel. They're also designed for easy repair, reducing the need to replace them if they are damaged.

#### **EXHAUST**

The inner exhaust pipe sucks air out of the engine compartment through an outer pipe – this 'chimney' effect provides constant air circulation and prevents deposits of flammable material on hot parts.

#### **FAST CYCLE TIMES**

The entire Develon wheel loader lineup is carefully engineered for a perfect balance of speed and controllability – so you benefit from optimal production. Variable displacement piston pumps in all models allow Develon wheel loaders to power through difficult jobs with minimal fuel consumption and multifunction operation of the lift arm and bucket.

#### **FULL FENDERS**

To keep them clean and avoid mud splashing on the windows or accidents on slippery steps, Develon's wheel loaders are standard equipped with full fenders and mud guards. Enlarged front fenders protect front windows and ensure maximum operator visibility.

#### **DRIVING ASSISTANCE**

- Automatic transmission with smooth shifting
- Automatic transmission kick-down
- Automatic Hydraulic Differential Lock (HDL)
- Automatic Load Isolation System (LIS)
- Automatic kick-out function on lift arm
- Automatic return to dig position
- Automatic reversing fan
- Automatic greasing system
- Automatic lock-up on torque converter







- 1. Develon Smart Touch
- 2. Intuitive gauge panel
- 3. Steering wheel adjustable in all directions
- 4. Integrated armrest with joystick
- 5. Control panel
- 6. Cup holders
- 7. Storage compartments
- 8. Premium seat with 3-point safety belt
- 9. Electric joystick steering

### **OPERATING IN HIGH COMFORT**

#### **ADJUSTABLE STEERING COLUMN**

Enhance your driving comfort, and work without fatigue, by easily adjusting the steering column's tilt and telescopic movements to fit your preferred position.

#### **DEVELON SMART TOUCH**

- An easy to read and use 8" touch screen integrates all functions in one place.
- All information about the machine, settings, rear-view camera, weighing system, A/C control, multimedia.
- Help function operators can quickly and easily understand all functions without referring to the operator's manual.

#### **ELECTRONIC JOYSTICK**

Reduce your cycle times with fully integrated electronic joystick in right armrest. Sensitivity settings and shock prevention are designed to ensure maximum machine controllability and operator comfort. Less movement for repetitive tasks with autoleveling function.

- Return to Dig

Sensors on the lift arm and bucket linkage allow you to change your 'return to dig' setting from inside the cab. The cylinders and cutting edge return to the same position every time, enabling more efficient, consistent work.

- Lift Kickout

Set the maximum lift height for working inside buildings or other areas with height restrictions. Simply pull back on the control joystick to override.

#### **ELECTRIC JOYSTICK STEERING (OPTION)**

Keep your concentration and reduce strain with the comfortable joystick steering integrated on the armrest. Drive your machine easily, especially in repetitive tasks and tight spaces. You can customize the sensitivity level – from low to high. For better controllability, steering sensitivity changes with travel speed.

#### **LUXURY CHAIR**

Improved high comfortable seat with vertical and horizontal lowfrequency suspension, pneumatic lumbar support, heating and 3-point safety belt with alarm icon on gauge panel and in Develon Smart Touch.

### TAKE A SEAT IN BUSINESS CLASS

The ergonomic controls and the easy-to-view color monitor place the machine firmly in your hands.

ADEVELON

## TOTAL CONTROL IN ALL SIMPLICITY

#### **DEVELON SMART KEY**

We bring automotive standards and comfort to construction machinery

- Search function
- Coming/leaving home light function
- Remote door opening
- Keyless engine start

#### **DEVELON SMART GUIDANCE SYSTEM**

Boost your performance and reduce fuel consumption based on the system's recommendation. Machine automatically monitors and analyses driving strategy and recommends how to improve settings.

#### **SPACIOUS CAB**

Re-designed interior offers much larger, quieter and more comfortable operator environment, which improves safety and productivity and helps the operator work with high concentration. Increased leg room with re-designed accelerator and brake pedal position. Enlarged storage area and cool-box position increase operator comfort. Improved air conditioning system, with optimized air circulation, ensures a pleasant working environment.

#### VISIBILITY

Completely re-designed cab improves operator comfort and safety. Enlarged front windshield ensures better front visibility, while larger mirrors extend operator's view on the sides and rear - providing maximum safety for pedestrians and machine and improving productivity at the same time.

#### **COMFORTABLE AUTOMATIC LIFT ARM**

Save time and reduce the number of operations with the new bucket leveling function. Automatically return the bucket to dig position from roll back or dump position. Automatic function is also available for lift arm positions.

#### **EASY ENTRY AND EXIT**

Grab handles and offset steps with slip-resistant surfaces provide safe & easy access to the cab and easy exit when work is finished. The door opens 180° - and can be locked in the open position - to provide a wide opening for moving in and out of the machine.





### **RAISE PROFITS, PRODUCTIVITY** & FUEL EFFICIENCY

#### **STRENGTH AND INTELLIGENCE – A WINNING COMBINATION!**

With tremendous lift height and capacity, along with enough torque to bite into the toughest materials, Develon wheel loaders go a step beyond scooping, carrying and loading. It's your ticket to making harder work easier, longer days more enjoyable, and every minute more productive and profitable.

#### **BOOST YOUR PRODUCTIVITY**

- Ride control Load Isolation System
- Bucket auto leveling function
- End-stroke cushioning for smooth arm and work tools movements
- Optimized shifting program

#### **MAXIMUM SAFETY**

- Rear-view camera
- Full hand rails for safe maintenance
- Up to 12 LED working lights available
- Rear-view mirrors with electric adjustment possibility
- 3-point safety belt

#### **READY FOR VERSATILITY**

- Improved Develon weighing system
- Attachments fully tailored for application

(SEA)

- Wide selection of tires

#### **MAXIMIZE YOUR UPTIME**

- Massive frame
- Automatic lubrication system
- Wide fin radiator and reversible fan
- DEVELON Fleet Management Web

#### **BUSINESS CLASS OPERATOR COMFORT**

The new spacious cab offers an operator-friendly environment with top-class all-round visibility. It centers around a high comfortable seat with 3-point safety belt for maximum operator safety. The joystick is fully integrated in the seat's right armrest. The electrically adjustable rear mirror contributes to maximum operator comfort.



#### ALL-IN-ONE FOR BETTER PERFORMANCE

All important functions are easily accessible on the Develon Smart Touch

- Machine settings
- Rear-view camera
- Radio
- HVAC
- Weighing system
- Develon Smart Guidance

#### **BETTER FUEL EFFICIENCY**

The DL320-7 and DL380-7 are equipped with a powerful, new engine with low fuel consumption - without requiring an EGR (exhaust gas recirculation) valve.

#### I.C.C.O. (INTELLIGENT CLUTCH CUT-OFF)

Need more engine power for lift arm speed? In lower gears, simply depress the left brake pedal to disengage the transmission. Disengage transmission cutout with your switch panel to start moving on an incline with greater ease.

#### SITUATION AWARENESS TECHNOLOGY 2

For maximum productivity and fuel efficiency.

#### TORQUE CONVERTER WITH LOCK-UP FUNCTION

The DL320-7 and DL380-7 also feature a torque converter lockup. When this is activated, the engine automatically connects directly to the transmission (depending on speed and travel resistance), even from  $2^{nd}$  gear. The transmission receives the full engine power without hydraulic slip – thus increasing speed on slope dramatically. This feature can save you up to 10% in fuel costs.





### SIMPLE MAINTENANCE WITH MAXIMUM UPTIME

#### **COOLING PACKAGE**

Wide pitch fin radiators coupling with reversible fan keep the cooling system performing constantly - minimizing machine downtime and reducing daily maintenance.

The operator can easily set standard intervals for fan reverse from the Develon Smart Touch. Performance is regulated for lower fuel consumption and shorter warm-up periods.

#### **AIR INTAKE**

Maintenance-free cyclone air pre-filter separates more than 99% of particles 20 microns in size and larger. Cleaning and cartridge replacement are only needed at long intervals. In addition to extending the air filter's lifetime, the pre-filter also

ensures better combustion and a longer engine lifetime.

#### **AUTOMATIC LUBRICATION SYSTEM**

The DL320-7 and DL380-7 are standard equipped with a factoryfitted auto-lube system, with greasing point at the middle of the pin and bushing for better grease distribution and enhanced lifetime.

#### **WE ARE HERE FOR YOU**

Boost your productivity and machine uptime with our genuine Develon parts; Protection+, an extended warranty covering parts, travel and service (check with your local dealer); and a maintenance contract in which your dealer supports you with routine service at regular intervals.

#### **FLEET MANAGEMENT**

With DEVELON Fleet Management Web, you can proactively react to machine status, properly plan maintenance, and reduce downtime.

#### **SAFE ACCESS**

To facilitate access and mobility on the machine, multiple platforms and hand-rails ensure that the operator always has a firm support to hold on to and 3-point contacts.



# **TECHNICAL SPECIFICATIONS**

#### ENGINE

	DL320-7	DL380-7		
Model	Develo	n DLo8		
No. of cylinders	(	6		
Max. power (SAE J1995)	202 kW/271 h	p @ 1800 rpm		
Max. torque (SAE J1995)	1275 N·m (	列 1300 rpm		
Displacement	7640 cm³			
Bore × stroke	108 mm × 139 mm			
Starter	24 V / 6 kW			
Batteries - Alternator	2 × 12 V -	24 V, 80 A		
Air filter		eaner Top Spin™ 1 2-stage dry filter		
Cooling	Cooling package with automatic reversin fan to facilitate radiator cleaning. Automatic rotation speed adjustment according to temperature conditions.			
Radiator	Wide fin radiator – Intercooler/Hydraulic oil cooler/Transmission oil cooler			

#### **HYDRAULIC SYSTEM**

	DL320-7	DL380-7			
Туре	Load se closed center h	nsing – ydraulic system			
Main pump	Dual variable displacement axial pistons pumps				
Maximum flow	290 l/min 310 l/min				
Maximum pressure	250 bar 265 bar				
EMCV	Automatic functions for positioning the bucket ready to dig and a function for stopping the lift arm at the desired height.				
Filtration	In the oil return to the tank, the fiberglass filter has a filtering capability of 10 micron.				

#### LIFT ARM

Load cycle	DL320-7	DL380-7		
Lift arm - up	5.8 s			
Lift arm - down	2.9 S	3.0 S		
Bucket - dump	1.6 S	1.5 \$		

#### AXLES

	DL320-7	DL380-7			
LSD lock ratio	30% (front & rear)				
HDL lock ratio	100% (front)				
Oscillation angle	+/- 12°				
Tire size - standard	23.5 R25				

#### TRANSMISSION

	DL320-7	DL380-7			
Туре	5-speed auto-powershift with lock-up				
Torque converter	Single stage / mono phase / fixed wheel stator				
Speeds - forward 1 / 2 / 3 / 4 / 5	6.1 / 11.5 / 17.6 / 27.4 / 40.0	6.4 / 11.3 / 17.1 / 25.6 / 40.0			
Speeds - reverse 1 / 2 / 3	6.5 / 12.1 / 28.8	6.5 / 12.1 / 28.5			
Maximum traction	18.7 ton	19.1 ton			
Maximum gradeability	51%	51% (27°)			

#### **HYDRAULIC CYLINDERS**

		Bore × rod diameter × stroke (mm)					
Cylinders	Quantity	DL320-7	DL380-7				
Lift	2	150 × 95 × 800					
Bucket	1	180 × 105 × 535					

#### - FLUID CAPACITIES

	DL320-7	DL380-7		
Fuel tank	29	)1 l		
DEF (AdBlue <sup>®</sup> ) tank	6:	2 l		
Cooling system (radiator)	45 l			
Engine oil	3!	5 l		
Front axle	35 l 42 l		35 l 42 l	
Rear axle	35 l 40			
Hydraulic system	173 l 180			
Hydraulic oil tank	11	7 l		
Transmission oil	4	2		

#### CAB

	DL320-7	DL380-7		
Safety standards	ROPS ISO 3471:2008 FOPS ISO 3449			
Noise emissions	DL320-7	DL380-7		
Operator Sound Pressure Level (ISO 6396)	67 dB	69 dB		
Exterior Sound Power Level (ISO 6395)	105	o5 dB		

# **OPTIONAL ATTACHMENTS**



EVELON/////

#### QUICK COUPLERS

Increase the versatility of your wheel loader and grab various attachments.



Turn your wheel loader into a forklift and carry pallets easily.



#### ECO GENERAL PURPOSE BUCKETS

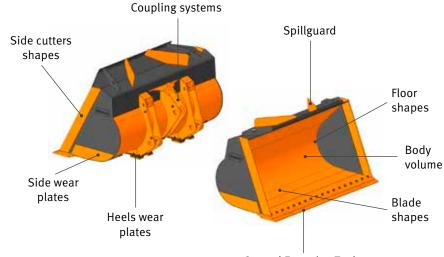
Your all-rounder bucket, with a good value for money.

### PERFORMANCE GENERAL PURPOSE BUCKETS

**ON-DEMAND** The on-demand, high quality bucket for your Develon wheel loader

**DRIVING COMFORT** Driving comfort is increased thanks to the shock absorbers on the stoppers

**EXCELLENT RESISTANCE** Excellent resistance to wear: 85% of the structure is made out of Hardox



Ground Engaging Tools

## **DEVELON SMART LOAD**

#### **DEVELON SMART LOAD**

The Develon Smart Load weighing system is ideal for job applications that require accurate information about material weight in the bucket. All menus and settings are integrated in the Develon Smart Touch display.

Optimize load cycle and boost your profits with Develon Smart Load. On-board weighing system fully integrated to Develon Smart touch and assisting operators to hit precise load targets.

DEVELON

Are you loading enough? Are you overloading? Not anymore guessing how much you have in your bucket.

By the new integrated weighing system, you can read and log every single bucketload. You can also optimize every job report by identifying it with a complete set of data like, company name, type of material and the truck name/ID.



DEVELON

0a 30

# **DEVELON SMART VIEW**

#### FOR US, DEVELON, SAFETY IS VERY IMPORTANT

Safety features are designed and tested to meet your needs in the real world, even offering an extra pair of eyes with the optional Around View Monitoring (AVM) and ultrasonic sensors.

Operator confidence is improved, especially when he is working in rough, tight condition with a lot of pedestrians and passing machines.


#### **SAFER PLACE AND MORE PRODUCTIVITY**

The optional Develon Smart View system for all the Develon wheel loader is improving operator confidence, especially when he is working in rough, tight condition with a lot of pedestrians and passing machines.

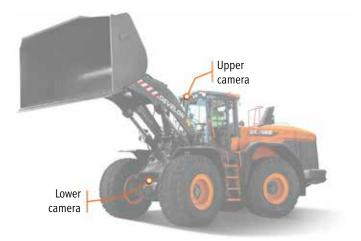
System can be combined also with Develon Transparent bucket, for full overview about machine surrounding.

The ultrasonic sensor monitors the rear area of the wheel loader and automatically warns the operator of dangers by means of a visual symbol on the display and an acoustic signal.





Another advantage of the transparent bucket system is that it can significantly improve work efficiency by providing a forwardview perspective for the driver during loading/unloading or when carrying materials such as aggregates, sand and soil.



#### **DEVELON TRANSPARENT BUCKET**

The Develon Transparent Bucket is a fully integrated system that allows a wheel loader operator to see the bucket blind spots on the machine through the in-cab monitor.

Owing to blind spots caused by the buckets on wheel loaders, the area in front of the machine has been considered an area of major concern in terms of safety.

The patented system records images at the front of the wheel loader with two cameras mounted on the top and bottom of the machine and displays the combined images in real time on the monitor in the cab using a curved projection method.

#### BENEFITS

- Safety
- Significantly increased level of operational safety
- Superior prevention of bodily injuries and accidents
- Work efficiency
- Intuitive and easy to operate
- Greater productivity less tiredness/stress
- Enhanced operator comfort
- More comfortable environm
- Increased peace of mind for the operator
- High quality fully integrated system

### DEVELON FLEET MANAGEMENT

### JOB SITE MANAGEMENT

### WORK EFFICIENCY MANAGEMENT

### PREVENTIVE MAINTENANCE

**OPERATION TREND** Total operation hours and operation hours by mode

**FUEL EFFICIENCY\*** Fuel level and fuel consumption

LOCATION GPS and geo-fence

**REPORTS** Operation report & utilization

**WARNING & ALERT** Detect machine warnings, antenna disconnection, and geo/time fence

FILTER & OIL MANAGEMENT Preventive maintenance by item replacement cycle





#### **TELEMATICS TERMINAL**

Terminal device is installed and connected to a machine to capture machine data.

#### **TELECOMMUNICATION**

Develon provides dual-mode (Mobile, Satellite) communication to maximize communication coverage.

#### **DEVELON FLEET MANAGEMENT WEB**

Users can monitor machine status from Develon Fleet Management Web.

# **STANDARD AND OPTIONAL EQUIPMENT**

#### • Standard • Optional

#### Engine

- Exhaust aftertreatment (DOC + DPF + SCR)
- Auto idle function
- Auto shutdown function
- Variable Geometric Turbocharger (VGT)
- Air pre-cleaner (centrifugal)
- Situation Awareness Technology 2
- Fan reversible, variable speed, with automatic function
- Wide fin radiator

#### Powertrain

- 5-gear powershift transmission
- Torque convertor with Lock-up
- Transmission mode managment
- I.C.C.O. (Intelligent Clutch Cut-Off)
- Axle differential Limited Slip Differential
- Axle differential Hydraulic Differential Lock

#### Hydraulic

- Load sensing hydraulic system, variable displacement pump
- EMCV (Electric main control valve)
- 3<sup>rd</sup> spool valve
- MCV (Hydraulic pilot control)

#### Lift Arm

- Standard lift arm, Z-bar kinematic
- Hydraulic lift arm suspension Load Isolation System (LIS)
- Smooth end position bucket & arm (only with EMCV)
- Position memories
- Automatic bucket position "return to dig"
- High lift arm, Z-bar kinematic

#### Work tools

- DEVELON Quick Coupler
- DEVELON Bucket
- DEVELON Performance Bucket

#### Cab & operator comfort

- ROPS (ISO 3471:2008)/FOPS (ISO 3449) pressurized cab
- Grammer seat with vertical and horizontal low-frequency suspension, pneumatic lumbar support, heating, 3-point safety belt
- Joystick lever with FNR and thumbwheel roller integrated to the seat's right armrest
- DEVELON Smart Key
- Door remote opening
- DEVELON Smart Touch 8" touch screen, all-in-one
- DEVELON Smart Guidance System
- Rear-view mirrors heated
- DEVELON Fleet Management Web (telematic system)
- 12V socket
- USB socket
- Electric steering joystick on left armrest
- Fingertip control
- Rear-view mirrors heated, electric adjustment

#### Safety

- Safety belt alarm
- Rear-view camera
- Full handrails and maintenance platforms
- Strobe reversing light
- LED working lights on cab (4× front + 4× rear)
- LED working lights on cab (6× front + 6× rear)

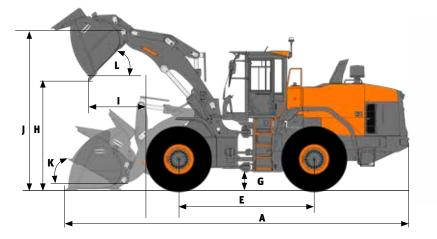
#### Other

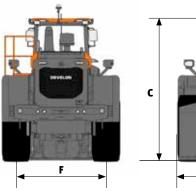
- Automatic lubrication system
- 23.5R25 (L3)
- ° 23.5R25 (L4)
- 0 23.5R25 (L5)
- Additional counterweight
- DEVELON weighing system
- DEVELON Transparent Bucket
- DEVELON Smart View
- DEVELON Smart Load

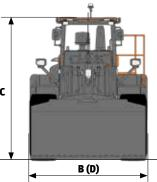
#### List of Attachments\*

- Eco. general purpose bucket, for direct mount, width 3.00 m
- 3.3 m<sup>3</sup>, with teeth (DL320-7)
- 3.5 m<sup>3</sup>, with teeth (DL380-7)
- 3.5 m<sup>3</sup>, with bolt-on edge (DL320-7)
- 3.7 m<sup>3</sup>, with teeth (DL380-7)
- Eco. general purpose bucket, for direct mount, width 3.11 m 3.9 m<sup>3</sup>, with bolt-on edge (DL380-7)
- Performance general purpose bucket, for direct mount, width 2.90 m 3.4 m<sup>3</sup>, one strip teeth ITR (DL320-7)
  - 3.7 m<sup>3</sup>, one strip teeth ITR (DL320-7 and DL380-7)
- 3.8 m<sup>3</sup>, bolt-on edge (DL320-7)
- 4.0 m<sup>3</sup>, bolt-on edge (DL380-7)
- Quick coupler, ISO
- Control kit for quick coupler
- Pallet forks attachment,
  - 7 t (FEM class 4), 1.5 m, for ISO quick coupler, width 1.5 m (DL320-7 and DL380-7)
- 9 t (FEM class 4), 1.5 m, for ISO quick coupler, width 1.5 m (DL380-7) • Performance general purpose bucket,
- 3.5 m<sup>3</sup>, for ISO quick coupler, width 2.90 m, bolt-on edge (DL320-7) 3.8 m<sup>3</sup>, for ISO quick coupler, width 2.90 m, bolt-on edge (DL380-7)
- \* Visit our WHEEL LOADER BUCKET CONFIGURATOR to customize your bucket for your application

### **PERFORMANCE DATA & DIMENSIONS**







#### DL320-7

				Performa	nce bucket		Eco b	ucket	
	Pin-on	Unit	General	purpose	Material	handling	General	High lift	
	Ground engaging tools		3.7 m <sup>3</sup> TEETH	3.8 m <sup>3</sup> BOCE	3.7 m <sup>3</sup> TEETH	3.8 m <sup>3</sup> BOCE	3.3 m <sup>3</sup> TEETH	3.5 m <sup>3</sup> BOCE	
	Capacity heaped ISO/SAE	m³	3.7	3.8	3.7	3.8	3.3	3.5	=
	Capacity at 110% fill factor	m³	4.1	4.2	4.1	4.2	3.6	3.9	=
В	Bucket width	mm	2910	2910	2910	2910	3000	3000	=
	Breakout force	kN	143	137	151	145	170	157	-3
	Static tipping load (straight)	kg	15488	15397	15552	15461	15948	15813	-3690
	Static tipping load (full turn - 40°)	kg	13640	13549	13697	13605	14079	13943	-3258
Н	Dump height (at 45° - fully raised)	mm	2837	2933	2887	2983	2887	3039	+531
Ι	Dump reach (at 45°- fully raised)	mm	1427	1341	1378	1292	1360	1227	+212
	Digging depth	mm	83	77	83	77	96	84	+143
J	Height at bucket pivot point	mm	4175	4175	4175	4175	4175	4175	+525
	Max. tilt angle in carry position	0	48	48	48	48	49	49	+2
	Max. tilt angle fully raised	0	57	57	57	57	57	57	-3
K	Max. tilt angle on ground	0	43	43	43	43	44	44	-26
	Max. tilt angle at max. reach	0	58	58	58	58	58	58	-4
	Max. dump angle at max. reach	o	83	83	83	83	83	83	+4
	Max. dump angle on ground	o	79	78	78	78	78	77	+5
L	Max. dump angle fully raised	o	45	45	45	45	45	45	=
	External radius - tire side	mm	6009	6009	6009	6009	6009	6009	=
	External radius - bucket edge	mm	6741	6681	6709	6650	6748	6656	+307
E	Wheel base	mm	3300	3300	3300	3300	3300	3300	=
D	Width at tires edge	mm	2845	2845	2845	2845	2845	2845	=
F	Tread	mm	2150	2150	2150	2150	2150	2150	=
G	Ground clearance (at 12º osc.)	mm	400	400	400	400	400	400	=
Α	Overall length	mm	8602	8470	8532	8400	8530	8319	+635
С	Overall height	mm	3511	3511	3511	3511	3511	3511	=
	Operating weight	kg	19774	19869	19774	19869	19493	19634	+796

All capacities according ISO 7546, with straight blade [measure at the tip of bucket teeth or cutting edge], tires 23.5 R25 (L3), base EU configuration.



#### DL380-7

	Pin-on			Performa	nce bucket		Eco b	ucket	
	Pin-on	Unit	General	purpose	Material	handling	General	purpose	High lift
	Ground engaging tools		3.9 m³ TEETH	4.0 m <sup>3</sup> BOCE	3.9 m³ TEETH	4.1 m <sup>3</sup> BOCE	3.7 m <sup>3</sup> TEETH	3.9 m <sup>3</sup> BOCE	
	Capacity heaped ISO/SAE	m³	3.9	4	3.9	4.1	3.7	3.9	=
	Capacity at 110% fill factor	m³	4.3	4.4	4.3	4.5	4.1	4.3	=
В	Bucket width	mm	2910	2910	2910	2910	3110	3110	=
	Breakout force	kN	146	140	151	145	181	168	-4
	Static tipping load (straight)	kg	15876	15782	15845	15751	16248	16097	-4037
	Static tipping load (full turn - 40°)	kg	13976	13882	13943	13849	14341	14190	-3565
Н	Dump height (at 45° - fully raised)	mm	2802	2897	2837	2933	2887	3047	+531
Ι	Dump reach (at 45°- fully raised)	mm	1462	1376	1427	1341	1360	1220	+212
	Digging depth	mm	83	77	83	77	96	84	+143
J	Height at bucket pivot point	mm	4175	4175	4175	4175	4175	4175	+525
	Max. tilt angle in carry position	0	48	48	48	48	49	49	+3
	Max. tilt angle fully raised	0	66	66	66	66	66	66	-3
К	Max. tilt angle on ground	0	13	13	13	13	18	18	=
	Max. tilt angle at max. reach	0	68	68	68	68	68	68	-6
	Max. dump angle at max. reach	0	66	66	66	66	66	66	=
	Max. dump angle on ground	0	60	60	60	60	60	59	+2
L	Max. dump angle fully raised	0	45	45	45	45	45	45	=
	External radius - tire side	mm	6009	6009	6009	6009	6009	6009	=
	External radius - bucket edge	mm	6764	6703	6741	6681	6797	6702	+305
E	Wheel base	mm	3300	3300	3300	3300	3300	3300	=
D	Width at tires edge	mm	2845	2845	2845	2845	2845	2845	=
F	Tread	mm	2150	2150	2150	2150	2150	2150	=
G	Ground clearance (at 12º osc.)	mm	400	400	400	400	400	400	=
Α	Overall length	mm	8652	8520	8602	8470	8530	8309	+635
С	Overall height	mm	3511	3511	3511	3511	3511	3511	=
	Operating weight	kg	20587	20682	20631	20726	20269	20421	+320

All capacities according ISO 7546, with straight blade [measure at the tip of bucket teeth or cutting edge], tires 23.5 R25 (L3), base EU configuration.

# Powered by Innovation

DISCOVER MORE: DL320-7



DL380-7



HD Hyundai Infracore Europe s.r.o. IBC - Pobřežní 620/3, 186 00 Praha 8-Karlín Czech Republic

