# DEVELON

# Crawler Excavators DX140LCR-7



Maximum power115 hpOperating weight15.6 tBucket capacity0.51 m³

DEVELON DX140LCR-7 CRAWLER EXCAVATOR:

# MEET THE NEW GENERATION OF DEVELON MACHINES

Lift your business to the next level with the DX14oLCR-Develon excavator.

The DX140LCR-7 offers the best equilibrium possible between reduced swing radius and stability. One of the shortest swing radiuses in the market with the stability of a conventional excavator.



### **RAISE PROFITS, PRODUCTIVITY** & FUEL EFFICIENCY

#### RELIABILITY

Reinforced castings and forged steel pivot points and reinforced heavy-duty arm and boom to withstand high-impact materials. Mono boom or articulated boom for added versatility. Improved hydraulic line routing to protect your investment.

#### VERSATILITY

A new attachment mode, with a priority valve on the attachment, results in higher working efficiency when moving the arm and using the attachment at the same time. A specific tiltrotator mode, for more precision and less back pressure when high flow is required.

#### **YOUR SAFETY IS OUR PRIORITY**

Rear and right side cameras as standard, anti-slip steps and platforms, as well as guard rails on upper structure.

Optional: a 360° all-around view camera (AVM) for maximum safety while working with people around.

Large side mirrors, 8 powerful LED work lights (4 additional lights possible as an option), travel alarm.

#### PRODUCTIVITY

State-of-the-art bucket and arm digging forces. Delivers higher productivity and reduced fuel consumption in an efficient and comfortable work environment.

#### **UNRIVALLED COMFORT**

One of the most spacious cabs in the market, with low noise & vibration levels and excellent all-round visibility. Thanks to the heating and even an optional cooling functionality of the premium seat and improved air ventilation in the DX140LCR-7, you can focus on the job at hand in any situation.





#### **OPERATE AT EASE**

New Develon Smart Touch screen, an easy to read and use 8" touch screen integrates all functions and settings of your machine in one place. Don't miss any important call thanks to the hands-free phone system. And forget fumbling with keyholes: unlock the door remotely, and start or stop the engine with the included Develon Smart Key.

#### **ENGINE**

Exceptionally powerful – with high torque at low revs – the new Develon engine combines reliability and low environmental impact. This Stage V compliant 4 cylinder engine delivers 86 kW at 2000 rpm.

### FULL CONTROL OVER FUEL CONSUMPTION

The latest evolution of the legendary Stage V Develon D34 engine achieves greater fuel savings thanks to the 3<sup>rd</sup> generation of Smart Power Control (SPC3). Take full control over your fuel consumption with the settable engine shut off.

#### **ADVANCED FILTRATION**

Highest efficiency filters & cleaners remove water, dust & particles to protect your investment optimally.

#### **EASY MAINTENANCE**

Maintenance data directly available from control panel. Easy access to all filters from ground level. Cooling compartment equipped with fine mesh for the intake air, to protect coolers and minimize downtime.



### TOP PERFORMANCE AND FUEL EFFICIENCY

#### THE POWER TO RAISE PRODUCTIVITY

- The DX140LCR-7 is equipped with the latest generation Develon engine
- Stage V compliant, this engine boasts extremely low emissions because reducing our environmental impact is paramount to us
- Exhaust gases are purified by Selective Catalytic Reduction (SCR) technology, a Diesel Oxidation Catalyst (DOC) and a Diesel Particulate Filter (DPF) with no maintenance before 8000 hours

#### **EFFICIENT FUEL MANAGEMENT**

- Choice of 4 power modes (Eco Standard Power Power Plus) and automatic Smart Power Control system for optimal power and reduced fuel consumption in all conditions
- Engine auto-shut-off: shuts down the engine after the machine has been idling for a specified time. The operator can set the delay before shut-off via the Develon Smart Touch screen

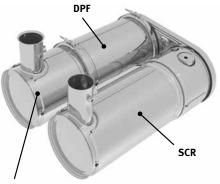
#### **VARIABLE PRESSURE TURBOCHARGER**

Provides optimal air flow to the engine combustion chamber under all speed and load conditions, so that exhaust gas is cleaner and fuel economy is improved.

#### **SPC3 (SMART POWER CONTROL)**

2 systems (Variable Speed Control and Pump Torque Control) work together to improve efficiency while maintaining productivity. The system reduces the engine speed and adjusts the pump torque according to work conditions.





### RELIABILITY – THE HABIT OF A LIFETIME

In your profession, you need equipment you can depend on. At Develon, we put durability and reliability at the core of our machines' development. Our materials and structures undergo stringent testing for strength and resilience under the most extreme conditions.

### DESIGNED FOR LONG-TERM, ALL-ROUND, HEAVY-DUTY PERFORMANCE

#### **EXTRA-STRONG X CHASSIS**

Designed using finite element analysis and 3D computer simulation, the X shaped undercarriage ensures optimum structural integrity and durability.

#### **UNDERCARRIAGE DURABILITY**

- The chain is composed of sealed, self-lubricating links for long-term dependability.
- The track spring and idler are joined for long-lasting performance and easy maintenance
- Cast steel heavy-duty sprockets guarantee the highest resistance
- The track rollers are lubricated for life

#### STRENGTHENED BOOM AND ARM

During the development of our machines, we use intensive testing to calculate the best load distribution throughout the boom structure.

Combined with thicker material, this means that element fatigue is limited and both reliability and component life are increased. To better protect the base of the arm, reinforced bars have been added and the arm center and end boss have been strengthened.

#### **ADVANCED FILTRATION**

- Fuel filters and water separator: a filter-type high-performance water separator effectively captures moisture in the fuel, reducing impurities and helping minimize any fuel-related issues. Pre-filters and dual main filters as standard achieve a high degree of purity that minimizes fuel system failures.

#### **PIN AND BUSHING ADVANCED TECHNOLOGY**

Highly lubricated metal is used for the boom pivot to increase the component's lifetime and lengthen greasing intervals. The bucket pivot features EM (Enhanced Macrosurface) bushings. These have a tailored surface pattern and self-lubricating coating for optimized greasing and more efficient debris removal. Ultra-hard wear-resistant discs and bucket pivot polymer shims increase durability even more.





### OPERATING IN HIGH COMFORT

#### **BEST-IN-CLASS OPERATOR ENVIRONMENT**

The DX14oLCR-7 is designed to provide you with the best possible working conditions. The sophisticated state-of-the-art ROPS cab is pressurized and ISO-certified for your safety. A high-quality heated seat (and even seat cooling available as an option) with air suspension provides maximum operator comfort.

#### **UNRIVALLED COMFORT**

B

Comfortably seated, you benefit from a clear all-round view of the work site and have easy access to several storage compartments. Pedals, joysticks and armrests have all been designed for operator comfort and efficiency. Noise and vibration levels are remarkably low, and the effectiveness of the air conditioning and automatic climate control has been increased significantly. These features allow you to continue working for hours on end without feeling tired.

Finally, thanks to the hands-free system, you won't miss any important call, and you'll stay available to your customers, as you operate the machine.

#### **CAB SUSPENSION**

The cab's suspension system (CabSus mount) dampens vibrations and provides outstanding protection against impact. This system absorbs shocks and vibrations much more effectively than a conventional silentblock suspension system.

#### **DEVELON SMART TOUCH**

The wide 8" touchscreen provides easy scrolling through the different menus, including power settings and auxiliary hydraulics settings. It also allows you to connect a Bluetooth device or listen to your favorite radio station.

### 360° ALL-AROUND VIEW CAMERA (AVM) SYSTEM (OPTION)

The 360° all-around view camera (AVM) system gives you full view of the machine's surroundings.







### TAKE A SEAT IN BUSINESS CLASS

The ergonomic controls, the easy-to-view color monitor, and Develon Smart Touch place the machine firmly in your hands.

### **TOTAL CONTROL IN ALL SIMPLICITY**

#### **DYNAMIC POWER MANAGEMENT**

- Automatic travel speed range selection (slow/fast)
- Activating the power boost control system increases digging force by 10%
- A 1-touch deceleration button immediately reduces engine speed to low idle
- Auto-idling starts 4 seconds (adjustable) after all controls are returned to neutral – reducing fuel consumption and noise levels in the cab

#### **NEW FINE SWING FUNCTION**

Another new standard feature is the Fine Swing function. This function minimizes the shaking that a lifted object undergoes at the start or stop of the excavator's swing movement – increasing the safety of nearby workers and preventing damage caused by the object falling from the excavator. When Fine Swing activates, the overrun shuts off, allowing the DX140LCR-7 to smoothly reach maximum swing speed and removing the shock from the turn reversal at the moment of stopping – resulting in a smooth stop.

#### **4 WORK MODES AND 4 POWER MODES**

These modes deliver the needed power, according to your specific application, while minimizing fuel consumption:

- Work modes: 1-way mode, 2-way mode, Digging mode and Lifting mode

With the 2-way mode, we now have a priority valve on the attachment line to increase the machine's productivity when using an attachment and moving the arm at the same time. A new mode is also available: dedicated for tilt rotator use, to maximize precision and minimize back pressure.

- Power modes: Power Plus mode, Power mode, Standard mode, Economy mode

#### **EXPERT FINGERTIP CONTROL**

- The new multi-function 8" Develon Smart Touch screen displays all useful information in a visual and intuitive format.
- At a glance, you can check the machine's status and settings to achieve optimal efficiency.
- Develon's unique jog shuttle switch gives you easy and precise control over all machine functions.
- Highly sensitive and low-effort joysticks enable you to work safely, smoothly and confidently.
- The proportional thumb switches on the joysticks can be mounted horizontally or vertically, as the operator prefers, for optimal control of hydraulic attachments.







### SIMPLE MAINTENANCE FOR MAXIMUM UPTIME

#### **MAINTENANCE ACCESS MADE SIMPLE**

- Large guard rails are installed along with anti-slip steps and plates, for safer, easier access to the whole upper structure.
- The air conditioning filter is placed on the side of the cab for easy access. The filter's cover can be locked and opened with a key.
- A battery cut-off switch makes it easy to disconnect the battery for long-term storage.
- The hour meter display can be easily checked from ground level.
- Shut-off valves have been fitted on the pre-filter piping line and fuel tank drain piping to make servicing easier and prevent pollution from leakage.
- Engine parts can be easily reached via the top and side panels.
- For extra accessibility and servicing convenience, all filters (engine oil filter, fuel pre-filters, fuel filters and pilot filter) are located in the pump compartment.
- An electric transfer pump for initial priming of fuel filters is featured as standard.
- Fine mesh on the side doors and on the cooler itself filters the intake air going to the cooler for better cooling performance and reduced maintenance.

#### **ADBLUE® TANK**

Connected to the ECU, sensors in the tank detect low levels of AdBlue® or any other system malfunction. Also equipped with an AdBlue® level indicator during refilling, to avoid over filling.

#### **CENTRALIZED GREASING POINTS**

To make maintenance easier, the greasing points have been centralized. An automatic lubrication system is available as an option.



### **TECHNICAL SPECIFICATIONS**

#### ENGINE

Designed to deliver superior performance and fuel efficiency, the Develon G2 D34 diesel engine fully meets the latest Stage V emission regulations. To optimize machine performance, the engine uses high-pressure fuel injectors, air-to-air inter-cooler and electronic engine controls. 4-Cycle Water-Cooled, Wastegate Turbocharged, Diesel Oxidation Catalyst (DOC) & Selective Catalytic Reduction (SCR) and Diesel Particulate Filter (DPF), without EGR.

#### Model

Develon G2 D34

#### No. of cylinders

4

#### Rated power at 2000 rpm

SAE J199586 kW (115 hp)SAE J134981.6 kW (109 hp)

#### Max. torque at 1400 rpm

46.9 kgf∙m

#### Idle (low - high)

950 [±10] - 2000 [±25] rpm

#### Displacement

3409 cm³

#### Bore × stroke

98 mm × 113 mm

#### Starter

24 V / 5 kW

#### Batteries - Alternator

2 × 12 V, 100 Ah – 24 V, 100 A

#### Air filter

Double element air cleaner

#### UNDERCARRIAGE

Extremely robust construction throughout - made of high-quality, durable materials, with all welded structures designed to limit stresses.

- Track rollers lubricated for life
- Idlers and sprockets fitted with floating seals
- Track shoes made of induction-hardened alloy with triple grouser
- Heat-treated connecting pins
- Hydraulic track adjuster with shock-absorbing tension mechanism

#### Upper rollers (standard shoe)

#### Lower rollers

7

#### Number of links & shoes per side

#### 46

Link pitch 171.45 mm

#### **HYDRAULIC SYSTEM**

The e-EPOS (Electronic Power Optimising System) is the brain of the excavator – minimising fuel consumption and optimizing the efficiency of the hydraulic system for all working conditions. To harmonize the operation of the engine and the hydraulics, the e-EPOS is connected to the engine's electronic control unit (ECU) via a data transfer link.

- 2 travel speeds offer either increased torque or high speed
- Cross-sensing pump system for fuel savings
- Auto-deceleration system
- 4 operating modes, 4 power modes
- Flow and pressure control of auxiliary hydraulic circuits from control panel

30 l/min

• Computer-aided pump flow control

#### Main pump

2 × variable displacement tandem axial piston pumps Maximum flow at 2000 rpm 2 × 114.3 l/min

#### Pilot pump

Gear pump

Maximum flow at 2000 rpm

#### **Relief valve settings**

Implement	330 kgf/cm²
Travel	350 kgf/cm²
Swing	275 kgf/cm²
Pilot	40 kgf/cm²

#### **HYDRAULIC CYLINDERS**

High-strength steel piston rods and cylinder bodies. Shockabsorbing mechanism fitted in all cylinders for shock-free operation and extended piston life.

Cylinders	Quantity	Bore × rod diameter × stroke (mm)
Mono boom	2	110 × 75 × 1103
Articulated boom	2	110 × 75 × 950
Arm for mono boom	1	115 × 80 × 1108
Arm for articulated boom	1	115 × 80 × 1068
Bucket	1	100 × 70 × 900

#### CAB

The air-conditioning and heating systems are integrated for optimal climate control. An automatically-controlled fan supplies the pressurized and filtered cab air, which is distributed throughout the cab from multiple vents.

The heated air suspension, adjustable operator's seat includes a seat belt. The operator can adjust the ergonomic seat and joystick console separately according to his preferences.

### A-weighted emission sound pressure level at the operator's position, LpAd (ISO 6396:2008)

Declared: 72 dB(A)

#### A-weighted sound power level, LwAd (2000/14/EC)

Declared: 100 dB(A) Measured: 98 dB(A)

#### **SWING MECHANISM**

The swing mechanism uses an axial piston motor, driving a 2-stage planetary reduction gear bathed in oil for maximum torque.

- Swing bearing: single-row, shear type ball bearing with induction hardened internal gear
- Internal gear and pinion immersed in lubricant

#### Maximum swing speed

10.13 rpm

#### Maximum swing torque

4888 kgf∙m

**WEIGHT** 

#### **FLUID CAPACITIES**

Fuel tank	208 l
Cooling system (radiator)	24.8 l
AdBlue® (DEF) tank	25 l
Hydraulic oil tank	128 l
Engine oil	12.6 l
Swing drive	31
Travel device	2 × 2
	*

#### DRIVE

Each track is driven by an independent, high-torque axial piston motor through a planetary reduction gearbox. Two levers / foot pedals guarantee smooth travel with counter-rotation on demand. The track frame protects the travel motor, brake and planetary gears. The multi-disc track brakes are spring-applied and hydraulic released.

#### Travel speed (low - high)

2.9 - 4.7 km/h

#### **Maximum traction**

15.2 t

#### Maximum gradeability

35° / 70%

#### Shoe width (mm) Machine weight (t) Ground pressure (kgf/cm<sup>2</sup>) 500 15.2 0.465 Triple grouser 600 15.5 0.395 700 15.6 0.341 Rubber shoe (road liner) 500 0.465 15.4

#### **COMPONENT WEIGHTS**

Item	Unit	Weight	Remarks
Upper structure without front (mono boom)	kg	8005	With counterweight
Upper structure without front (articulated boom)	kg	8032	With counterweight
Lower structure assembly	kg	4977	600 mm shoe
Counterweight	kg	3242	
Front assembly	kg	2380	
4.6 m mono boom	kg	780	Including bushing
4.98 m articulated boom (upper / lower)	kg	592 / 381	Including bushing
Arm (2.1 m / 2.5 m / 3.0 m)	kg	370 / 414 / 469	Including bushing

### **TECHNICAL SPECIFICATIONS**

#### BUCKETS

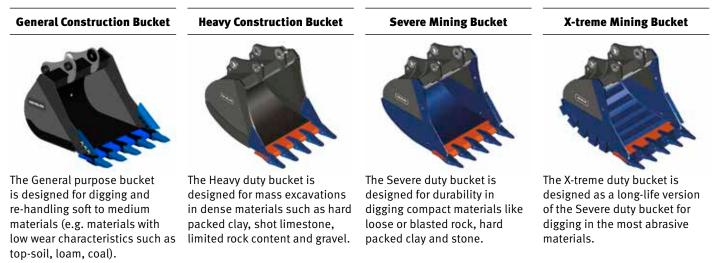
Bucket	Capacity	Width	ı (mm)	Weight		4600 mm mono boom		4980 mm articulated boom		
Туре	(m³) SAE	With side cutters	W/O side cutters	(kg)	2100 mm arm	2500 mm arm	3000 mm arm	2100 mm arm	2500 mm arm	
	0.24	534	464	275	A	A	А	A	A	
	0.39	820	736	341	A	A	A	A	A	
	0.45	911	821	381	A	A	A	A	A	
GP	0.51	991	907	393	A	A	A	A	A	
-	0.59	1081	997	413	A	A	А	A	В	
	0.64	1167	1083	435	A	A	В	A	В	
	0.76	1339	1255	484	A	В	С	C	C	
	0.45	-	1500	357	A	A	A	A	A	
DC Class	0.54	-	1800	403	A	A	А	A	A	
	0.31	642	600	372	A	A	А	A	A	
	0.42	792	750	420	A	A	А	A	A	
	0.52	942	900	478	A	A	А	A	A	
H Class	0.60	1042	1000	510	A	A	В	A	В	
	0.67	1142	1100	542	A	В	С	В	C	
	0.74	1242	1200	585	В	C	С	C	D	

A: Suitable for materials with a density less than or equal to 2100 kg/m³B: SuitaC: Suitable for materials with a density less than or equal to 1500 kg/m³D: SuitaBased on ISO 10567 and SAE J296, arm length without quick-coupler. For reference only.

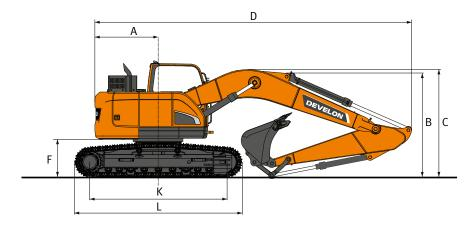
B: Suitable for materials with a density less than or equal to 1800 kg/m<sup>3</sup> D: Suitable for materials with a density less than or equal to 1200 kg/m<sup>3</sup>

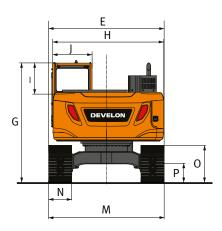
#### **DEVELON BUCKETS**

4 More. More choice - More durable - More strength - More performance!



### DIMENSIONS



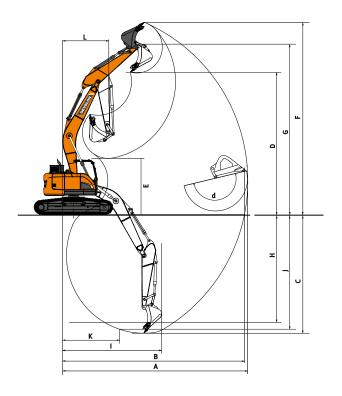


#### DIMENSIONS

	Unit		Mono boom		Articula	ted boom
Boom length	mm		4600	4980		
Arm length	mm	2100	2100 2500		2100	2500
Bucket capacity	m <sup>3</sup>	0.51	0.51	0.51	0.51	0.51
A Tail swing radius	mm	1525	1525	1525	1525	1525
B Shipping height (boom)	mm	2480	2635	3060	2615	2800
C Shipping height (hose)	mm	2595	2770	3135	2990	3170
D Shipping length	mm	7365	7360	7320	7725	7650
E Shipping width	mm	2590	2590	2590	2590	2590
F Counterweight clearance*	mm	895	895	895	895	895
G Height over cab	mm	2835	2835	2835	2835	2835
H House width	mm	2440	2440	2440	2440	2440
I Cab height above house	mm	730	730	730	730	730
J Cab width	mm	1020	1020	1020	1020	1020
K Tumbler distance	mm	3035	3035	3035	3035	3035
L Track length	mm	3755	3755	3755	3755	3755
M Undercarriage width	mm	2590	2590	2590	2590	2590
N Shoe width	mm	600	600	600	600	600
O Track height *	mm	795	795	795	795	795
P Ground clearance *	mm	410	410	410	410	410

\*: without grouser

### **WORKING RANGE**



#### **WORKING RANGE**

	Unit		Mono boom		Articula	ted boom	
Boom length	mm		4600	4980			
Arm length	mm	2100	2500	3000	2100	2500	
Bucket capacity	m <sup>3</sup>	0.51	0.51	0.51	0.51	0.51	
A Max. digging reach	mm	7815	8285	8665	8260	8720	
B Max. digging reach (ground)	mm	7660	8140	8530	8115	8585	
C Max. digging depth	mm	5085	5485	5985	5250	5680	
D Max. loading height	mm	6380	6855	7080	6580	7045	
E Min. loading height	mm	2890	2525	2120	3210	2865	
F Max. digging height	mm	8760	9265	9470	8940	9445	
G Max. bucket pin height	mm	7600	8075	8300	7795	8265	
H Max. vertical wall depth	mm	3705	4490	4680	3810	4005	
I Max. radius vertical	mm	5745	5605	5970	6250	6695	
J Max. digging depth (8'level)	mm	4780	5260	5765	5125	5565	
K Min. radius 8'level	mm	1995	2110	2040	910	910	
L Min. swing radius	mm	1825	1995	2320	2610	2820	
d Bucket angle	0	174	174	174	174	174	

#### **DIGGING FORCES (ISO)**

	Unit		Articulated boom			
Boom length	mm		4600	4980		
Arm length	mm	2100	2500	3000	2100 2500	
Bucket capacity	m³	0.51	0.51	0.51	0.51	0.51
BUCKET (Normal/Press. Up)	ton	10.4 / 11.1	10.4 / 11.1	10.4 / 11.1	10.4 / 11.1	10.4 / 11.1
ARM (Normal/Press. Up)	ton	7.2/7.6	6.2/6.5	5.6/6.0	7.2/7.6	6.2/6.5

### LIFTING CAPACITIES

#### MONO BOOM • W/O BUCKET

#### (UNIT: 1000 KG)

(UNIT: 1000 KG)

A	1.5	; m	3.0 m		4.5 m		6.0 m		7.5	m		Max. reach	
В	ł	<b>(</b> ‡*		<b>(</b>	ľ	( <b>F</b> e	F	( <del>]</del> #	ł	( <del>]</del> #	-	<b>(</b>	A

#### Mono boom 4.6 m • Arm 2.5 m • Rubber shoe 500 mm (road liner) • Counterweight 3.2 t • Dozer down

7.5 m			3.83 *	3.83 *						2.71 *	2.71 *	3.68
6.0 m					3.67 *	3.67 *				2.15 *	2.15 *	5-45
4.5 m			3.99 *	3.99 *	4.27 *	3.98	3.22 *	2.51		1.99 *	1.99 *	6.41
3.0 m			7.32 *	7.10	5.29 *	3.78	3.58	2.44		1.99 *	1.94	6.91
1.5 M			8.15 *	6.39	5.42	3.54	3.48	2.34		2.11 *	1.83	7.07
0.0 m			7.22 *	6.11	5.23	3.37	3.39	2.26		2.37 *	1.87	6.89
-1.5 m	5.49 *	5.49 *	10.46 *	6.09	5.17	3.31	3.37	2.24		2.91 *	2.08	6.35
-3.0 m	9.33*	9.33 *	8.72 *	6.20	5.23	3.37				4.06	2.69	5.34

#### Mono boom 4.6 m • Arm 2.5 m • Shoe 500 mm • Counterweight 3.2 t

7.5 m			3.79 *	3.79 *						2.73 *	2.73 *	3.63
6.0 m					3.66 *	3.66 *				2.16 *	2.16 *	5.42
4.5 m			3.97 *	3.97 *	4.25 *	3.74	3.19 *	2.34		2.00 *	2.00 *	6.39
3.0 m			7.24 *	6.68	5.26 *	3.54	3.56	2.27		1.99 *	1.80	6.91
1.5 M			8.32 *	5.96	5.40	3.30	3.46	2.17		2.10 *	1.69	7.07
o.o m			7.17 *	5.67	5.20	3.13	3.37	2.09		2.36 *	1.72	6.90
-1.5 m	5.41 *	5.41 *	10.36 *	5.65	5.13	3.07	3.34	2.07		2.89 *	1.92	6.36
-3.0 m	9.21 *	9.21 *	8.78 *	5.76	5.19	3.12				3.99	2.46	5.37

#### Mono boom 4.6 m • Arm 3.0 m • Shoe 700 mm • Counterweight 3.2 t

7.5 m									2.42 *	2.42 *	4.34
6.0 m					3.28 *	3.28 *			2.05 *	2.05 *	5.91
4.5 m					3.56 *	3.56 *	3.21 *	2.46	1.94 *	1.94 *	6.82
3.0 m			5.81 *	5.81 *	4.76 *	3.72	3.72	2.38	1.96 *	1.72	7.30
1.5 M			9.29 *	6.32	5.63	3.45	3.59	2.26	2.08 *	1.62	7.45
o.o m			8.35 *	5.88	5.39	3.24	3.48	2.16	2.34 *	1.63	7.29
-1.5 m	5.20 *	5.20 *	10.13 *	5.77	5.28	3.14	3.43	2.11	2.86 *	1.79	6.79
-3.0 m	8.20 *	8.20 *	9.55 *	5.84	5.29	3.16			3.57	2.21	5.87
-4.5 m			6.60 *	6.07					4.42 *	3.60	4.24

#### **ARTICULATED BOOM • W/O BUCKET**

A	A 1.5 m		3.0 m		4.5 m		6.0 m		7.5 M		Max. reach		
В	Ч	(Fr	9	r B	ď	( <del>]</del>	Ъ	( <del>1</del>	Ъ	(Fr	ľ	r B	A

#### Articulated boom 4.98 m • Arm 2.5 m • Rubber shoe 500 mm (road liner) • Counterweight 3.2 t • Dozer down

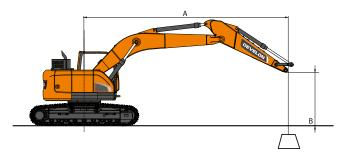
1.5 M			5.34	3.43	3.44	2.28	2.24 *	1.63	2.21 *	1.63	7.50
0.0 m			5.13	3.25	3.34	2.19			2.43 *	1.65	7.34
-1.5 m	7.52 *	5.90	5.07	3.20	3.30	2.16			2.76	1.82	6.84
-3.0 m	9.23 *	6.03	5.13	3.25					3.44	2.26	5.91

#### Articulated boom 4.98 m • Arm 2.5 m • Shoe 600 mm • Counterweight 3.2 t • Dozer down

1.5 M				5.38	3.48	3.46	2.32	2.24 *	1.66	2.20 *	1.65	7.50
0.0 m				5.17	3.30	3.36	2.22			2.42 *	1.68	7.34
-1.5 m		7.43 *	5.99	5.10	3.25	3.32	2.19			2.77	1.85	6.85
-3.0 m		9.27 *	6.11	5.16	3.29					3.44	2.28	5.94

#### Articulated boom 4.98 m • Arm 2.5 m • Shoe 600 mm • Counterweight 3.2 t • Dozer up

1.5 m				5.38	3.48	3.46	2.32	2.24 *	1.66	2.20 *	1.65	7.50
0.0 m				5.17	3.30	3.36	2.22			2.42 *	1.68	7.34
-1.5 m		7.43 *	5.99	5.10	3.25	3.32	2.19			2.77	1.85	6.85
-3.0 m		9.27 *	6.11	5.16	3.29					3.44	2.28	5.94



🖞 : Rating over front.

辞 : Rating over side or 360°.

1. Lifting capacities are in compliance with ISO 10567:2007(E).

2. The load point is at the end of the arm.

3. \* = The nominal loads are based on hydraulic capacity.

4. The nominal loads shown do not exceed 75% of tipping loads or 87% of hydraulic lifting capacity.

5. For lifting capacity with bucket, simply subtract the actual weight of the bucket from the values.

6. The configurations indicated do not necessarily reflect the standard equipment of the machine.

### **STANDARD AND OPTIONAL EQUIPMENT**

• Standard • Optional

#### Engine

- Develon D34 G2 Common rail 4 cylinder engine with direct fuel injection and electronic control, 4 valves per cylinder, vertical injectors, water cooled, turbo charged with air-to-air intercooler, Stage V compliant, SCR, DOC and DPF post treatment
- Auto-idle function
- Auto shut-off
- No EGR

#### Hydraulic system

- Boom and arm flow regeneration
- Fine swing mode, on or off from cab
- Swing anti-rebound valves
- Spare ports (valve)
- One-touch power boost function
- Double way line high flow + Breaker piping (PE<sub>3</sub>C)
- Smart Power Control (SPC<sub>3</sub>)
- Cylinder cushioning & contamination seals
- Clamshell piping (diverter valve from bucket cylinder)
- Hydraulic piping low flow for rotating or tilting tool (joystick control)
- Hydraulic piping for quick-coupler
- Double pump flow

#### Cab & interior

- Pressurized sound-insulated and CabSus mounted cab
- Fully adjustable air suspension seat with heater
- Air conditioning with climate control
- Pull-up type front window sun roller blind and removable lower front window
- Sliding left window
- Intermittent upper and lower windshield parralel wiper
- Rain visor
- Rear window defroster switch
- Adjustable PPC wrist control levers for arm boom bucket and swing
- Joysticks & pedal provide proportional control of auxiliary hydraulic lines
- Pedal for auxiliary control 1 & 2 ways
- Jog shuttle switch
- DEVELON Smart Touch 8" touch screen, all-in-one
- Attachment management system
- Engine speed (RPM) control dial
- Automatic travel speed
- 4 operating modes & 4 working modes
- Electric horn
- Cigarette lighter
- Ceiling light
- Cup holder
- Multiple storage compartments (e.g. document holder under seat)
- Storage area (tools etc.)
- Heating and cooling lunch box
- Flat spacious easy-to-clean floor
- Keyless start (Develon Smart Key) & remote door lock/unlock
- Anti-theft protection
- 12 V spare power socket
- Serial communication port for laptop PC interface
- Remote radio ON/OFF switch
- Loudspeakers and connections for radio
- Radio + MP3 (stereo) with Bluetooth streaming and handsfree call system
- Rear and side view camera

22

- 360° all-around view camera (AVM)
- Fully adjustable air suspension seat (heating & cooling)

#### Safety

- Roll Over Protective Structure (ROPS)
- Boom and arm cylinder safety valves
- Overload warning device
- Large guard rails on upper structure and steps
- Rotating beacon
- Punched metal anti-slip plates
- Hydraulic safety lock lever
- Safety glass
- Hammer for emergency escape
- Right and left rear-view mirrors
- Lockable fuel cap and covers
- Battery cut-off switch
- Engine restart prevention system
- Emergency engine stop switch and hydraulic pump control switch
- Guard rails (ISO 2867:2011)
- Parking brake
- LED 8 work lights (2 boom lamp, 4 body lamps, 2 additional lamps on cab)
- LED work lights 4 additional lamps (2 in the front, 2 in the rear of the cab)
- Falling Objects Guard System top and front cab guards (ISO 10262 level II and SAE J1356)
- Front window upper and lower guards

#### Other

- 4600 mm mono boom 2500 mm arm 3200 kg counterweight
- DEVELON Fleet Management Web (telematic system)
- Auto shut-off fuel filler pump
- Double element air cleaner
- Fuel pre-filter with water separator sensor
- Dust screen for radiator/oil cooler
- Self-diagnostic function
- Alternator (24 V 100 A) Battery (2 × 12 V 150 Ah)
- Hydrostatic drive with 2-speed power shift transmission
- Remote greasing for swing circle and work group pivot points
- O 2100 mm arm
- 3000 mm arm for mono boom only
- 4980 mm articulated boom
- DEVELON buckets: full range of GP HD & rock buckets
- DEVELON breakers and DEVELON quick-couplers
- Automatic lubrication system

#### Undercarriage

- Standard fixed undercarriage 2590 mm with 600 mm shoes
- 600 mm triple grouser shoes
- 500 mm triple grouser shoes
- 500 mm rubber shoes (road liner)
- 700 mm triple grouser shoes Dozer blade for 500, 600, 700 mm shoes

### DEVELON FLEET MANAGEMENT

### WORK EFFICIENCY MANAGEMENT

PROACTIVE

SERVICE

### PREVENTIVE MAINTENANCE

JOB SITE MANAGEMENT

OPERATION TREND Total operation hours and operation hours by mode

FUEL EFFICIENCY\* Fuel level and fuel consumption

LOCATION GPS and geo-fence

**REPORTS** Operation report & utilization

WARNING & ALERT Detect machine warnings, antenna disconnection, and geo/time fence

FILTER & OIL MANAGEMENT Preventive maintenance by item replacement cycle



#### **TELEMATICS TERMINAL**

Terminal device is installed and connected to a machine to capture machine data.

#### **TELECOMMUNICATION**

Develon provides dual-mode (Mobile, Satellite) communication to maximize communication coverage.

#### **DEVELON FLEET MANAGEMENT WEB**

Users can monitor machine status from Develon Fleet Management Web.

### **OPTIONAL ATTACHMENTS**

A wide range of attachments is available for your Develon excavator. Choosing our attachments ensures you'll have the maximum performance and tranquility of use.

**DEVELON H-CLASS BUCKETS** (EARTH MOVING)



#### **DEVELON G-CLASS BUCKETS** (ECONOMY)



#### **GRADING BUCKETS**



#### **DEVELON S-CLASS BUCKETS** (SOFT ROCKS)



**DEVELON X-CLASS BUCKETS** (ALL TYPES OF ROCKS)





DEVELO

**DEVELON ORANGE PEEL GRAPPLES** 



**DEVELON HB BREAKERS** 



**DEVELON SORTING GRAPPLES** 

### LIST OF ATTACHMENTS

• Standard • Optional

#### DX140LCR-7

- Universal Pin-on Quick Coupler
- Set of 2 attachment pins Ø65 mm
- Develon H-class bucket (earth moving), width 642 mm, capacity 0.31 m<sup>3</sup>, 4 heavy duty teeth
- Develon H-class bucket (earth moving), width 642 mm, capacity 0.31 m<sup>3</sup>, 4 ESCO teeth
- Develon H-class bucket (earth moving), width 792 mm, capacity 0.42 m<sup>3</sup>, 4 heavy duty teeth
- Develon H-class bucket (earth moving), width 942 mm, capacity 0.52 m<sup>3</sup>, 5 heavy duty teeth
- Develon H-class bucket (earth moving), width 942 mm, capacity 0.52 m<sup>3</sup>, 5 ESCO teeth
- Develon H-class bucket (earth moving), width 1042 mm, capacity 0.60 m<sup>3</sup>, 5 heavy duty teeth
- Develon H-class bucket (earth moving), width 1142 mm, capacity 0.67 m<sup>3</sup>, 5 heavy duty teeth
- Develon H-class bucket (earth moving), width 1142 mm, capacity 0.67 m<sup>3</sup>, 5 ESCO teeth
- Develon H-class bucket (earth moving), width 1242 mm, capacity 0.74 m<sup>3</sup>, 6 heavy duty teeth
- Develon G-class bucket (economy), width 540 mm, capacity 0.24 m<sup>3</sup>, 3 general duty teeth
- Develon G-class bucket (economy), width 825 mm, capacity 0.39 m<sup>3</sup>, 4 general duty teeth
- Develon G-class bucket (economy), width 911 mm, capacity 0.45 m<sup>3</sup>, 5 general duty teeth
- Develon G-class bucket (economy), width 996 mm, capacity 0.51 m<sup>3</sup>, 5 general duty teeth
- Develon G-class bucket (economy), width 1086 mm, capacity 0.59 m<sup>3</sup>, 5 general duty teeth
- Develon G-class bucket (economy), width 1344 mm, capacity 0.76 m<sup>3</sup>, 6 general duty teeth

- Geith grading bucket, 0.470 m<sup>3</sup>, width 1200 mm
- Geith grading bucket, 0.600 m<sup>3</sup>, width 1500 mm
- Geith grading bucket, 0.730 m<sup>3</sup>, width 1800 mm
- Geith grading bucket, 0.810 m<sup>3</sup>, width 2000 mm
- Kit 1800 mm bolt-on edge for 230104-01012
- Sorting grapple MG14, 450 l, 360° rotation, jaw width 900 mm
- Develon Hydraulic Breaker HB15H, 350-700 bpm, 120 dB
- Develon Hydraulic Breaker HB15FH, 350-700 bpm, 120 dB
- Geith heavy duty bucket, 0.225 m<sup>3</sup>, width 450 mm, 3 teeth
- Geith heavy duty bucket, 0.330 m<sup>3</sup>, width 600 mm, 3 teeth
- Geith heavy duty bucket, 0.435 m<sup>3</sup>, width 750 mm, 4 teeth
  Geith heavy duty bucket, 0.540 m<sup>3</sup>, width 900 mm, 5 teeth
- Geith heavy duty bucket, 0.540 m², width 900 mm, 5 teeth
   Geith heavy duty bucket, 0.645 m³, width 1050 mm, 5 teeth
- Geith heavy duty bucket, 0.045 m², width 1050 mm, 5 teeth
   Geith heavy duty bucket, 0.750 m³, width 1200 mm, 5 teeth
- Geith rock bucket, 0.225 m<sup>3</sup>, width 450 mm, 3 teeth
- Geith rock bucket, 0.330 m<sup>3</sup>, width 600 mm, 3 teeth
- Geith rock bucket, 0.435 m<sup>3</sup>, width 750 mm, 4 teeth
- Geith rock bucket, 0.540 m<sup>3</sup>, width 900 mm, 5 teeth
- Geith rock bucket, 0.645 m<sup>3</sup>, width 1050 mm, 5 teeth
- Geith rock bucket, 0.750 m<sup>3</sup>, width 1200 mm, 5 teeth




## Powered by Innovation

DISCOVER MORE: DX140LCR-7



HD Hyundai Infracore Europe s.r.o. IBC - Pobřežní 620/3, 186 00 Praha 8-Karlín Czech Republic

